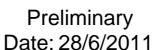


Condensed Results





AT 4X100 Relay

OAKA OLYMPIC STADIUM

Official

Division: F01	Start Time:	14:15

Name	Gender	Qual.Score Lane	Time
SO Jamaica Female	F	6	00:59.86
So Malta 2	F	2	01:01.98
SO Indonesia Female	F	3	01:03.30
SO Thailand Female	F	7	01:09.08
SO UAE Female	F	1	01:11.05
SO Costa Rica "F"	F	4	01:18.38
SO Egypt Female	F	5	01:24.34

8-15,16-21,22+; Count: 34; Previous scores: 00:59.86-01:24.34, average: 01:09.45, 29% difference

Division: F02

Start Time: 14:24

Name	Gender	Qual.Score L	.ane	Time
SO Bharat Female	F		4	01:09.83
SO Tunisia Female	F		6	01:11.06
SO Mexico "F"	F	01:27.80	1	01:16.49
So Italy	F	01:24.00	7	01:19.83
SO Malaysia Female	F		3	01:26.78
SO Great Britain	F		5	DNS
SO Libya	F	01:20.50	2	DNS

8-15, 16-21, 22+; Count: 31; Previous scores: 01:09.83-01:26.78, average: 01:01.93, 19.5% difference

Division: F03 Star

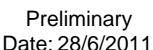
Start Time: 14:33

Name	Gender	Qual.Score I	Lane	Time	
SO Australia Female	F	00:57.67	4	01:00.50	
SO Venezuela "F"	F	01:09.35	5	01:01.60	
SO Paraguay	F	01:20.00	1	01:01.84	
SO Team Canada Women	F	01:13.30	6	01:02.39	DQ
SO Chinese Taipei 2	F	01:19.40	7	01:04.27	
SO Cote D'Ivoire	F	01:10.59	3	01:07.62	
SO PakistanTeam B	F	01:16.95	2	01:10.89	

8-15,16-21,22+; Count: 33; Previous scores: 01:00.50-01:10.89, average: 01:03.84, 14.7% difference



Condensed Results





AT 4X100 Relay

OAKA OLYMPIC STADIUM

Official

Division: F04 Start Time: 14:42

Name	Gender	Qual.Score L	_ane	Time	
So Bahamas F	F		4	01:04.05	
SO Tanzania Female	F	01:42.12	6	01:04.17	DQ
SO Suriname Female	F	02:14.00	7	01:17.25	
SO Belgium Female	F	01:40.00	3	01:22.36	
SO Iran Female	F	02:10.00	2	02:01.55	
SO Team USA #6	F	02:24.50	1	02:02.44	
SO Syria	F	01:32.50	5	DNS	

8-15,16-21,22+; Count: 35; Previous scores: 01:04.05-02:02.44, average: 01:19.47, 47.7% difference

Division: M01

Start Time: 12:10

Name	Gender	Qual.Score	Lane	Time
SO Bharat Male 1	M		4	00:54.93
SO Uruguay "M"	М		7	01:02.20
SO St Kitts and Nevis	M		2	01:03.78
SO Egypt Male	М		6	01:04.05
SO Bulgaria	М		3	01:09.85
SO Brunei Darussalam	M		5	01:11.21
SO Kuwait	М	01:15.00	1	DNF

8-15,16-21; Males: 28, Females: 8; Count: 36; Previous scores: 00:54.93-01:11.21, average: 00:55.13, 22.9% difference

Division: M02

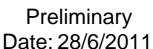
Start Time: 12:19

Name	Gender	Qual.Score Lan	e Time
SO Israel	М	00:54.00 4	00:52.41
SO Estonia	М	00:58.60 2	00:55.72
SO Netherlands 1	М	00:57.00 3	00:57.56
SO Croatia	М	01:04.15 1	00:59.50
SO Belarus	М	00:58.07 6	00:59.62
SO Oman	М	00:54.26 5	01:04.50
SO Kazahkstan	М	01:02.03 7	01:06.32

8-15,16-21; Males: 26, Females: 8; Count: 34; Previous scores: 00:52.41-01:06.32, average: 00:59.42, 21% difference



Condensed Results





AT 4X100 Relay

OAKA OLYMPIC STADIUM

Official

Division: M03	Start Time: 12:28

Name	Gender	Qual.Score La	ne	Time	
SO Bahrain	M	01:12.12 6	6	01:01.84	
SO Tanzania Male	М	01:11.61 3	3	01:02.96	
SO BANGLADESH WOMEN	М	01:15.00 2	2	01:04.16	DQ
SO Cayman Islands	М	01:17.05 1	l	01:05.37	
SO Chinese Taipei 1	М	01:16.37 7	7	01:05.74	
SO Norway	М	01:11.07 5	5	01:13.14	

8-15,16-21; Males: 20, Females: 11; Count: 31; Previous scores: 01:01.84-01:13.14, average: 00:55.14, 15.4% difference

Division: M04

Start Time: 12:37

Name	Gender	Qual.Score Lane	Time
SO Indonesia Male	М	3	00:47.68
SO Jamica Male	М	6	00:48.82
SO Malta 1	М	2	00:55.47
SO St Lucia	М	1	00:59.00
SO Nepal	М	7	01:00.17
SO Germany	М	5	01:03.29
SO Bhutan	М	4	01:13.22

8-15,16-21,22+; Males: 30, Females: 5; Count: 35; Previous scores: 00:47.68-01:13.22, average: 00:58.23, 34.9% difference

Division: M05 Start Time: 12:46

Name	Gender	Qual.Score Lane	Time	
SO Philippines M	M	6	00:52.04	
SO Sri Lanka M	M	2	00:52.78	
SO Nigeria	M	3	00:57.83	DQ
SO Sweden	M	7	00:58.40	
SO Costa Rica "M"	M	4	01:05.11	
SO Turkey	M	8	01:07.02	
SO Switzerland	M	1	01:12.86	
SO Isle of Man	M	5	DNS	

8-15, 16-21, 22+; Males: 35, Females: 7; Count: 42; Previous scores: 00:52.04-01:12.86, average: 00:53.86, 28.6% difference



Condensed Results

Preliminary Date: 28/6/2011



AT 4X100 Relay

OAKA OLYMPIC STADIUM

Official

Division: M06 Start Time: 12:55

Name	Gender	Qual.Score Lane	Time
SO Barbados	М	4	00:53.48
SO Thailand Male	M	1	00:55.20
SO Malaysia Male	M	2	00:55.69
SO Panama	M	7	00:56.98
SO Hungary	M	6	00:59.89
SO Czech Republic	M	3	01:00.21
SO Brasil	M	5	01:11.45

8-15,16-21,22+; Males: 26, Females: 9; Count: 35; Previous scores: 00:53.48-01:11.45, average: 00:58.98, 25.2% difference

Division: M07

Start Time: 13:04

Name	Gender	Qual.Score Lane	Time
SO UAE Male	М	2	00:55.74
SO Ukraine	M	7	00:57.91
SO Nippon	M	5	00:59.57
SO US Virgin Islands	M	1	01:00.28
SO Sri Lanka M2	M	6	01:10.22
SO ROMANIA	M	3	01:11.73
SO Laos	M	4	DNS

8-15, 16-21, 22+; Males: 25, Females: 12; Count: 37; Previous scores: 00:55.74-01:11.73, average: 00:53.95, 22.3% difference

Division: M08

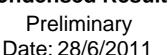
Start Time: 13:13

Name	Gender	Qual.Score	Lane	Time	
SO KSA	M	00:53.00	2	00:46.00	
SO Puerto Rico	M	00:50.55	5	00:48.36	
SO Russia Male	M	00:52.95	3	00:49.81	
SO Team USA #1	M	00:54.00	1	00:50.05	DQ
SO Australia Male	M	00:53.05	7	00:52.39	
SO Venezuela "M"	M	00:52.95	6	00:54.54	DQ
SO Philippines M2	M		4	01:07.43	

8-15,16-21,22+; Males: 32, Females: 3; Count: 35; Previous scores: 00:46.00-01:07.43, average: 00:52.65, 31.8% difference



Condensed Results





AT 4X100 Relay

OAKA OLYMPIC STADIUM

Official

Division: M09 Start Time: 13:22

Name	Gender	Qual.Score	Lane	Time
SO Hong Kong	M	00:55.00	5	00:51.15
SO Pakistan Team A	M	00:55.19	3	00:51.57
SO Botswana	М	00:54.10	4	00:52.47
SO BANGLADESH MEN	М	01:02.80	1	00:54.95
SO Trinidad and Tobago	М	00:56.21	6	00:55.22
SO New Zealand	М	01:01.10	7	01:00.59

8-15,16-21,22+; Males: 30, Females: 3; Count: 33; Previous scores: 00:51.15-01:00.59, average: 00:54.05, 15.6% difference

Division: M10

Start Time: 13:31

Name	Gender	Qual.Score L	Lane	Time
SO Team Canada Men	M	01:04.00	5	00:52.19
SO Qatar	M	01:04.51	6	00:56.82
SO Team USA #2	M	01:04.50	3	00:58.20
SO Poland	M	01:03.06	4	00:58.94
SO Mexico "M"	M	01:05.77	7	01:00.89
SO Slovakia	M	01:07.73	8	01:04.97
SO Slovenia	M	01:05.65	2	01:15.07
SO Belgium Male	M	01:06.19	1	DNS

8-15,16-21,22+; Males: 33, Females: 7; Count: 40; Previous scores: 00:52.19-01:15.07, average: 00:53.38, 30.5% difference

Division: M11

Start Time: 13:40

			-		
Name	Gender	Qual.Score	Lane	Time	
SO Ireland 1	M	01:10.10	5	00:57.00	
SO TEAM USA 3	M	01:10.40	3	01:04.48	
SO Monaco	M	01:15.00	2	01:06.44	DQ
SO CYPRUS	M	01:16.50	1	01:12.22	
SO Netherlands 2	M	01:11.00	6	01:15.44	
SO Iran Male	M	01:10.00	4	DNF	

16-21,22+; Males: 19, Females: 11; Count: 30; Previous scores: 00:57.00-01:15.44, average: 00:56.54, 24.4% difference



AT 4X100 Relay

Division: M12

S.O. World Summer Games - ATHENS 2011 Athletics

Condensed Results



Preliminary Date: 28/6/2011

ate: 28/6/2011 OAKA OLYMPIC STADIUM

Official

Name	Gender	Qual.Score	Lane	Time	
SO Suriname Male	М	01:45.00	1	00:54.95	
SO Jordan	М	01:40.10	2	01:07.07	DQ
SO Team USA #4	М	01:27.10	5	01:11.38	
SO Ireland 2	М	01:40.62	7	01:19.66	
SO Team USA #5	М	01:28.60	3	01:20.23	
SO Andorra	М	01:30.00	6	01:32.11	
SO Sudan	М	01:18.25	4	DNS	

8-15,16-21,22+; Males: 22, Females: 11; Count: 33; Previous scores: 00:54.95-01:32.11, average: 01:09.89, 40.3% difference

Division: M13

Start Time: 13:58

Start Time: 13:49

Name	Gender	Qual.Score	Lane	Time	
SO Bahamas M	M		4	00:53.42	
SO Morocco	M	02:10.50	2	01:02.92	
SO Greece	M	01:34:45.00	1	01:02.98	
SO El Salvador	M		5	01:09.43	
SO Argentina	M	03:49.59	7	01:10.08	
SO Paletine	M	01:48.00	3	01:12.68	DQ
SO Gibraltar	M	01:48.03	6	01:21.88	

8-15,16-21,22+; Males: 25, Females: 10; Count: 35; Previous scores: 00:53.42-01:21.88, average: 01:07.62, 34.8% difference